"No Such Thing As a Bad Kid!



Understanding and Responding to Students with Emotional & Behavioral Challenges Using a Positive, Trauma-Informed, Strength-Based Approach &

Creating a Positive Strength-Based Culture in Our School

Charlie Appelstein, M.S.W. charlieap@comcast.net www.charliea.com Facebook.com/charlietraining

The Power of a Positive, Strength-Based Approach

What is it?: An emerging approach to guiding students that is exceptionally positive and inspiring. It begins with belief that all young people have or can develop strengths and utilize past successes to mitigate problem behavior and enhance social and academic functioning. It continues with practice methods that identify and marshal these strengths for necessary changes.

Strength-based practice is essentially about two words: Attitude & Actions

Educators & caregivers maximize the potential of the students they serve when they convey an attitude to each and every one that says: *I believe in you. I know you will succeed this year and beyond and I am absolutely thrilled to be part of your life. Let's go!* And then, through their daily actions - show that they mean it.

"I was successful because you believed in me."

- Ulysses S. Grant in a letter to Abraham Lincoln

Genuine believing helps kids to feel better about themselves, attacks self-doubt ("Self-doubt kills ability." – Degas), and, most importantly, provides hope – which is humanity's fuel.

Strength-based practice is, to a great extent, about the power of positive relationships.

Research has shown that a student entering high school with a history of committing aggressive acts is not likely to commit further acts of aggression (at his/her school) if the student believes there is at least one educator at the school that thinks "I'm terrific!"

- James Garbarino, Ph.D.

"Countless studies have found that social relationships are the best guarantee of heightened well-being and lowered stress, both an antidote for depression and a prescription for high performance."

- Shawn Achor, The Happiness Advantage, p.14

Have you ever watched an actor in a bad mood? If you're in a bad mood, it might be prudent to fake that you're not. Actors entertain for a few hours; educators save lives.

Attitude is a choice. A positive attitude sends the message: I want to be here. I care about you. I believe in you. And I know you will succeed. Which all leads to hope, happiness and success!

"The research has been absolutely clear for a long time: Students in all grades have a greater chance of success if the adults in the school believe in them, are available not only as teachers but also as caring human beings who understand that the relationship between teacher and student extends beyond the academic. Equally important, children need to understand that education is an exciting adventure not to be feared, but to embrace as strategies that will help them realize their goals throughout their lives. These simple *Common Care* standards need to be part of any education strategy. "

Almost two decades ago, Yale psychiatrist James Comer said, 'No significant learning happens without a significant relationship.' Today, our studies reveal that 43 percent of students in grades 5-12 lack a sense of engagement with their schools."

- Rick Miller, KidsatHope.com

According to Achor, what do all happy people have in common?

Meaningful Social Connections

Strong Social Support Networks



Broken Window Theory

A smile and a warm greeting is the face's way of giving an emotional hug. (Welcome to Moe's!) Do the "little" things right (e.g. greet warmly, maintain a neat and appealing environment, etc.) and big problems diminish. This is what we call the: *Broken Window Theory* ("How are you?" "Fantastic!" "All the better for seeing you!" "I'm living the dream, and you?")

"Countless studies have found that social relationships are the best guarantee of heightened well-being and lowered stress, both an antidote for depression and a prescription for high performance."

- Shawn Achor, The Happiness Advantage, p.14

At-risk youth often struggle to create and maintain healthy and meaningful peer relationships due to excessive egocentrism and under-developed social skills often related to adverse developmental factors (i.e. failure to socially accommodate & subordinate) and/or neurological deficits.

New research in psychology and neuroscience finds: "We become more successful *when* we are happier and more positive. Students primed to feel happy before taking math achievement tests far outperform their neutral peers. *It turns out our brains are literally hardwired to perform at their best not when they are negative or even neutral, but when they are positive."

- Shawn Achor, The Happiness Advantage, p. 14*

"Recent research shows that the *broadening effect* (how positive emotions broaden the amount of possibilities we process, making us more thoughtful, creative, and open to new ideas), is actually biological. Positive emotions flood our brains with dopamine and serotonin, chemicals that not only make us feel good, but dial up the learning centers of our brains to higher levels. Positive emotions help humans to organize new information, keep that information in the brain longer, and retrieve it faster later on. And they enable us to make and sustain more neural connections, which allows us to think more quickly and creatively, become more skilled at complex analysis and problem solving, and see and invent new ways of doing things. Brain change, once thought impossible, is now a well-known fact, one that is supported by some of the most rigorous and cutting-edge research in neuroscience."

(Achor, P. 29)

Happiness is not the belief that we don't need to change; it is the realization that we can.

Achor, The Happiness Advantage, p.24

The Brain & Resilience

All young persons have strengths and with positive support can change the course of their lives. They have resilient brains that can be "rewired" by positive learning experiences.

Resilience is the ability to thrive in spite of risk or adversity. The term comes from physics: a resilient objects bends under stress but then springs back rather than breaks. A resilient child not only springs back from adversity but can become stronger in the process. The feeling of accomplishment that comes from solving life problems is the core of resilience.

Resilience is a natural trait in all humans. Human brains are specifically wired to cope with problems. However, humans cannot survive and thrive alone – they require support and encouragement from others.

Resilience is a combination of inner strengths and external supports. All youngsters need supportive families, peers schools, and mentors to optimally sustain and develop their potential strengths.

Recent advances in resilience science find that the human brain is designed to be resilient. The brain is structured to overcome risk.

The brain is not like a computer, but more like a resilience library. It stores information bearing on survival and well-being and discards most other data. Problems can either be treated as occasions for punishment or opportunities for learning and growth.

Neuroplasticity refers to the reality that the brain is malleable and can therefore change throughout its existence. Positive, and frequently occurring experiences, can create new neural pathways that enhance functioning and produce growth.

Conversely, negative emotional experiences like rejection activate pain centers in the brain just as physical stress does. Brain scans indicate that being excluded or rejected triggers feelings of distress and a burst of activity in the area of the brain that also reacts to physical pain. Destructive or defensive reactions (fight, flight, fright) can be triggered by such negative emotional states. Thus, being able to think about problems, talk them over with others, or even write about feelings or express them creatively can be helpful.

(Much of this information was excerpted from the paper: *The Resilient Brain*, by Brendtro & Longhurst) The brain has three major parts with different functions:

- The Logical Brain (prefrontal cortex) handles language, reasoning, and emotional control so Humans can intelligently solve problems and make meaning of life events. This area of the brain does not fully develop until adulthood.
- The Emotional Brain (limbic brain) triggers emotions that motivate behavior. The *amygdala* scans for stimuli for cues of danger or interest, triggers emotions, and stores important events in long term memory.
- The Survival Brain (brain stem) reacts to danger by triggering fight or flight mechanisms. These reflexive behaviors insured survival in the wild but are not geared to the threats faced by humans in modern life.

Psychiatrist Bruce Perry (2004) has found that children traumatized by neglect and abuse overuse more primitive brain systems. Their survival brains are chronically stimulated, and they are at high risk of engaging in behaviors which hurt themselves or others.

These destructive emotional impulses can only be regulated by mature capacity in the higher brain centers. But many of these youngsters have not had the nurturance and learning experiences to fully develop brain pathways for self—control. Thus their heightened impulsivity, frustration, and motor hyperactivity combine with an underdeveloped capacity to accurately perceive situations and problem solve. This unfortunate combination severely limits the child's ability to maximize his or her potential.

As mentioned, Brendtro writes that human brain is like a library. Individuals who have suffered trauma remember everything. It's as if they have wings of pain, shame, and humiliation in the lower regions of their brains. And they can't afford to add any new books! A positive, safe, strength-based culture diminishes the fear that many traumatized kids live with. It replaces the wings of pain and shame with wings of accomplishment and pride. Positive, safe environments allow these individuals to venture outside their circles of protection (survival brain) and access (utilize) the higher regions of their brains – enhancing decision making, complex thinking, creativity, success and happiness.



The (survival) brain of a traumatized individual

Three Universal Truths from Kids at Hope (KidsatHope.org), an evidence based, strategic-cultural model which reverses the youth at risk" paradigm by establishing a holistic methodology that engages an entire school, youth organization and/or community:

- 1. Children succeed when they are surrounded by adults who believe they can succeed no exceptions.
- 2. Children succeed when they have meaningful and sustainable relationships with caring adults.
- 3. Children succeed when they can articulate their future in four domains rather than one, which is generally: Education and Career; Family; Community and Service; Hobbies and Recreation.

The Power of Motivation

"As teachers, let us commit to learning why "unmotivated" kids are unable to find their drive and inspiration on playing fields, on skateboard courses, in poolrooms, in video arcades, on mall concourses...or at nine thousand feet. What do these settings provide that we do not provide in the classroom?

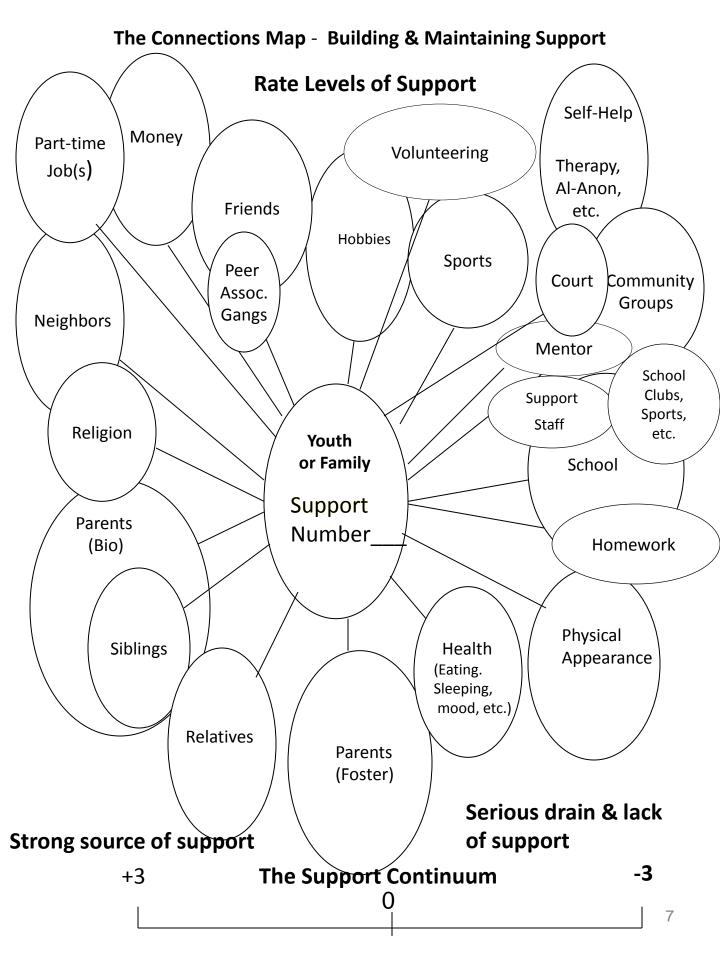
We constantly search for ways that we can "change the child." Perhaps the first significant change should come from us. Perhaps we should first analyze and change our policies, procedures, and practices when dealing with hard-to-reach kids. "

-Richard Lavoie, *The Motivation Breakthrough*,
Preface XIX

"Most teachers and parents recognize that motivation is the key to learning. Reflect for a moment on your favorite teacher in high school. The chances are that he was an effective motivator. He inspired you. He was not merely a teacher, he was also a leader.

He did not necessarily make learning fun, but he made learning attainable and purposeful. Whether you serve children as a teacher, parent, coach, or instructor, you will multiply your effectiveness immeasurably if you learn how to motivate your charges and maintain that motivation throughout the learning process."

- Richard Lavoie, The Motivation Breakthrough, p.5



Connecting & the Power of Human/Physical Contact!

To touch can be to give life."
-Michaelangelo

From the frontier of touch research, we know thanks to the research of neuroscientist Edmund Rolls, that touch activates the brain's orbitofontal cortex, which is linked to feelings of reward and compassion.











Gus on Pejorative Labeling



Look, I know some of us can be quite difficult. I was a hellion my first six months, considered quite obnoxious. But it was simply defensive posturing. (Can you say defense mechanism?) Kids aren't bad. They're just screwed up. The kid who's pushing you away the most is probably the one who needs you the most.

I think every residential center would be better off if they never used words as manipulative, lazy, un-invested, controlling, and obnoxious. They're pejorative adjectives. When you label one of us in such a way, you contaminate the waters and no one wants to swim with us any more.

"Manipulative kids aren't fun to work with."

"They're a pain in the ass."

"Boy, is that kid manipulative!"

Every time we get blasted for being "manipulative" (or any other such term), our self-concept suffers. We take on that word – we internalize a sense of badness. Yet the kid you call "manipulative" might have come to your facility with a history of manipulating his way out of getting beaten. So, maybe manipulating ain't so bad. Maybe it simply needs to be understood in the context of a child's situation. Maybe people don't need to use these words anymore.

P. 24 "I had been an excellent math student, but the day she told me I was "spacey" and unfocused was the day I stopped connecting to math."

Note: Throughout this handout will be references to the manuscript: Helping Traumatized Children Learn produced by Massachusetts Advocates For Children www.massadvocates.org.

Decoding Problem Behavior

Response to problem behavior: Understand > Reframe > Squeeze

Behavior is always a message

Pejorative Label Positive, Hope-Based Reframe

Obnoxious Good at pushing people away

Rude, arrogant Good at affecting people

Resistant Cautious

Lazy, un-invested Good at preventing further hurts,

failures

Manipulative Good at getting needs met

Just looking for Good at caring about and

attention loving yourself

Close-mouthed Loyal to family or friends

Different, odd Under-appreciated

Stubborn & defiant Good at standing up for yourself

Tantrum, fit, outburst Big message

Learning disability Roadblocks

Life isn't what you see, it's what you perceive!

When you change the way you look at a challenging youth ...the youth changes.

Pejorative labels lead to the creation of *stereotype myths* (entrenched , negative self-perceptions) – Gladwell, *Outliers*

Dweck (Mindset): Encourage Growth vs. Fixed Mindsets

Growth: Value and encourage effort, trying, failing (trying again)

Fixed: Discourage fixed self-perceptions (e.g. I'm smart, I'm the best, etc.)

Reframing II

1. A child who is always looking for attention:

R: I apologize to you for anyone who has ever put you down for looking for attention. I think it's great you look for attention – good or bad. It means you haven't quit on yourself. You probably haven't received enough attention in your life and you're looking for it now. Are there better ways to seek it? Sure, and we can talk about them. But I don't want you to spend another minute of your life thinking that there's something wrong with looking for attention!"

2. A child who won't talk about his/her feelings:

R:_You're a real loyal daughter. I think you hold everything in to protect your family and I think that's quite admirable. Your mom is very lucky to have a kid like you. But this isn't us against your family, we're on the same side (connecting statement –see page).

3. A child who acts rudely:

R: You have an amazing ability to affect people! Or, "I think you're pretty good at giving to others what you've received."

4. A child who acts provocatively:

R: I think you're pretty good at getting me to experience how you're feeling right now. Maybe you could use your words?

5. A child who acts in a stubborn manner:

R: You're good at standing up for yourself and what you believe. Some of the greatest people in the world were quite stubborn about their causes: Martin Luther King, Mother Theresa. But the great ones all new when to give in a little.

6. A child who seems unmotivated:

R: You're pretty good at protecting yourself. If you don't try you can't be embarrassed. But you're a bright kid and if you just take it step by step you'll probably have success.

7. A child who frequently swears:

R: You're very expressive! You've got words I never heard before. Might use a few at the Patriot's game. How about saving the expressive language for times your alone with one of us, not in front of the other students. Thanks.

8. A child who's bossy with peers:

R: You've got great leadership skills. You're a natural.

Changing Mindsets

"For twenty years, my research has shown that the view you adopt for yourself profoundly affects that way you lead your life."

Carol Dweck (2006) Mindset

12

- Encourage growth vs. fixed mindsets.
- Encourage effort and trying...normalize failing and making mistakes.
- Explain that failing opens up an opportunity to learn something new! Discourage fixed self-perceptions: "I'm smart, I'm the best, I always do good at this," etc.



Be the EAGLE: "The harder I try, the higher I fly!"

"What's a mistake? A chance to learn something new."

"An opportunity to take!"

"If you don't win, just grin!" "If you lose, don't get the blues!"

If it's stinkin', change the thinkin'!

Consenting view: What is the message we might be sending kids if we never call them smart?

What does it mean to be smart?

- Smart means that you're smart enough to know that you'll make mistakes from time to time and sometimes fail at something. But these will all be opportunities to learn!
- Smart means that if you don't know something it's okay to ask for help.
- Smart means you're capable of learning and using new information every day!
- Smart means you can use your brain to be very successful in life!
- If I don't know how to do something, check out how others are doing it.

Thomas Edison's teachers said he was "too stupid to learn anything." He was fired from his first two jobs for being "non-productive." As an inventor, Edison made 1,000 unsuccessful attempts at inventing the light bulb. When a reporter asked, "How did it feel to fail 1,000 times?" Edison replied, "I didn't fail 1,000 times. The light bulb was an invention with 1,000 steps."

"I've missed more than 9000 shots in my career. I've lost almost 300 games. 26 times I've been trusted to take the game winning shot ... and missed. I've failed over and over and over again in my life. That is why I succeed." -Michael Jordan

Stinkin' Thinkin'	Replacement (Eagle) Thought(s)
I'm not good	I'm on the right track
It's good enough	Is this really my best work
I can't make this any better.	I can always improve. I'll keep trying
This is hard.	This might take more time and effort.
I don't understand.	What am I missing?

Providing Hope & Possibility Through Metaphors & Positive Predicting

Poker



"Life is like a poker game. Even if you're dealt a bad hand, you can still win the game. Prison is full of people who blame their upbringing for why they broke the law. But for every one person in prison who blames his/her family, there are 100 folks on the outside who were raised in similar circumstances but *chose* to be good citizens.

The Roadblock

ROAD

CLOSED

The Train



"It's not a learning disability, bipolar, Asperger's; it's a roadblock. All big cities have them, but people get to work on time every day. Why? They find away around it. You can to. Many successful people have roadblocks similar to yours." "You're big and powerful...but you've gotten off track. All great trains get off track. What can we do to get to get you back on the rails? You will get to a good place."

The Melting Snowball



"See your fears and worries about (pending issue/loss/transition) as a big snowball in the middle of your chest, and understand that as each day goes by, it's going to melt a little. It may stay forever...but it will become so small that you can build a great life around it."

The 2019 Edition



"Cars improve every year. People get better every day. You're the 2019 Steve. You don't over-heat as much as the 2018 Steve...have a sleeker design, follow the road signs better. Don't give me this bull: 'Same old me.' You get better every day, man...wiser, more experienced, more mature."



"Learning is my ticket to a great life." You can't get any where without a ticket!

Positive Predicting

When you talk about the future in positive terms, you make any desired outcome more possible. And when it's more possible, it becomes more probable!

"How should we celebrate when..."

"Twenty years from now, when you're an amazingly successful businessman and family guy...which staff member from the school (Me!) do you need to come back and find and thank for always having your back?"



"Who should we call to let them know what a great job you did...?"

James Garbarino postulates that a child's inability to articulate one's future may be a clue to why some children succeed while others fail.

Thompson & Associates
Master Art Design & Graphics
Kenneth Thompson, President
"Art from the heart"

www.kenart.com
888-432-6743

The Arianne Beard of Regards
by birthm of the authority useds in it by lain and
our recommendation of the Allowering Annuly loses bereing corder on

Joshua
Future

Engineer

the Regents of Strience
the Regents of Strience
the Regents of Strience
The Regents of Strience
The Author of Strience
Tomputer Strience
To the Author of Strience
To the Regents of Regints of Authority of Authority of Authority of Authority
The Authority of Authority of Regints of Authority
The Authority of Authority
The Authority of Authority
The Authority of Authority
The Authority of Authority
The Authority
Th

Suggestion: Create business cards for the youth in your care.....or hang their future diploma!

Three Universal Truths from Kidsathope.com:

Children succeed when they are surrounded by adults who believe they can succeed no exceptions.

Children succeed when they have meaningful and sustainable relationships with caring adults.

Children succeed when they can articulate their future in four domains rather than one: Home and Family; Education and Career; Community and Service; and Hobbies and Recreation.

Ask your students future oriented questions that fall into one of the four domains:

- 1. Do you think you'll attend a trade school, junior college or four year school?
- 2. What professions are you leaning towards?
- 3. Do you think you'll travel a lot when you're older? Where?
- 4. Big family or small? Will you help your kids with their homework?
- 5. Would you prefer to live in a big city or small town?
- 6. What kind of hobbies will you have when you're older?
- 7. Will you be generous, and give your time and money to those in need?

Solution-Focused Questions

A model of questions that help students recognize and build upon inherent strengths. It's the language of hope and possibility.

Explorative Historical:

"I can't do this assignment! It's too hard!"

"How many difficult assignments have you been given that made you nervous just like this one? Quite a few, right. And how many did you get done? Just about all of them, right? So what are the odds you'll get this one done? Go back to any one of the difficult assignments you received – that you did well on. How did you get it done? Did you ask for help? Break it down? So, I guess you could do that this time, eh?"

"I'll never make it when I go home!"

"How many kids a year ago where in your same shoes...nervous about returning home After doing really well at a place like this? How many of them, do you think, adjusted okay and are doing well today? So if most of them are doing okay, why can't you? And why did they succeed?"

Qualifiers:

"I hate that kid!" > "So you're saying you're really upset with him *right now*."

Past Tense:

"I'm stupid!" > "So you haven't been feeling real smart lately."

When & Will:

"I'll never get this done!" > "When you do, what will it be like?"

Scaling Questions:

"On a scale of one-to-ten, ten being that you'll make lots of friends at the new school – zero, you won't make any....what number are you at now. When it's higher in a month, how will you feel?

Identifying In-Between Change

"What will be the first sign that you've turned the corner."

Amplifying Change Using Speculation

"You've had some great weeks. Do you think the reason you're doing so well has something to do with you figuring out that doing better gets you more of what you want?

Or: "You're getting older and more mature...Perhaps you've outgrown some of your younger-type behaviors?"

Changing Perspective Question:

"How come you're not doing worse?

Exception questions:

"Have there been times recently when the problem did not occur?"

Visit: www.bobbertolino.com

Activities & Self Esteem Building

To help kids enhance self esteem, provide tasks and activities that offer a:

Universal Opportunity for Individual Success

Example: A basketball game where the ball must be passed 3 times before it can be shot.

Every kid needs his/her own special niche!

Create and/or modify tasks and activities to maximize success opportunities & draw out and amplify existing strengths and talents

Self-Esteem Building Options:

- Professional & amateur sports
- Games: Board, video, bingo
- ➤ Special events (food drives, car washes, bottle-collecting, walk-a-thons)
- ➤ Karaoke & music (concerts, kazoo bands, shows, music videos, lip-syncing, etc.)
- Employment opportunities (Key: cultivate relationships with local employers)
- ➤ Volunteering (w/handicapped, elderly, younger students, animals, in the office or with maintenance)
- ➤ Sports (bowling, karate, roller-skating, soccer, etc.)
- Fitness (create fitness charts, aerobics, jogging/walking, meditation, rope and obstacle courses, etc.)
- ➤ Hobbies (art, theater, music, crafts, pottery, card and/or coin collecting, carpentry, photography, magic, etc.)
- ➤ Animals (pets, therapeutic horse-back riding, fish, etc.)
- Building repair jobs (painting, landscaping, repairing, etc.)
- P.57 "Every child has an area of strength in which he or she excels, Whether it is in academics, art, music, or sports. When educators can identify and focus on a child's strength, they afford the child the opportunity to experience success, with all the emotional implications of doing something well. This is an important starting point in mastering academic content and social relations, which in turn serve as a basis for success at school."



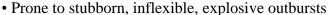
Trumpet Success

- -Call home to deliver a good progess trport. Send a postcard!
- -Have school personnel write congratulatory notes to a student who accomplishes a significant feat.
- -Post accomplishments on walls

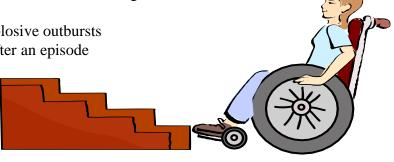
Helping Inflexible/Explosive Children & Youth

Characteristics of Such Kids:

- Display deficits in frustration tolerance
- Generally do not respond well to consequences and rewards (i.e. traditional motivational approaches)
- Symptoms are thought to emanate more from neurological as opposed to psychological factors



• Often display genuine remorse after an episode



How to Help:

- Create *user-friendly* environments to *clear the smoke* (take the air out of the balloon)
- Determine which behaviors need to be addressed and how best to respond. Categorize behaviors and responses into one of three baskets:

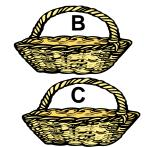
A = Non-negotiable

B = Compromise & Negotiation

C = Ignore

• As kids *meltdown* and approach *vapor lock*, immediately *distract*, *empathize*, and offer aid. Help them to downshift into a calmer state (i.e. make the *cognitive shift*).





A = Non-negotiable, often a safety concern. Consequences could be issued.

B = Room for compromise & negotiation

C = Ignore

Tip: Have the "differences" talk with your students on a regular basis. Explain to them why Some students are treated differently based on their circumstances/wiring. Use the fifty-yard dash metaphor (e.g. They're not receiving favoritism. They are behind you in this area.) Encourage them to help the student(s) in question.

The Differences Talk

"We are consistent. But consistent doesn't mean we treat you the same. If one of you has asthma, you get to use an inhaler, you don't need it. If one of you breaks a leg, we get you crutches, you don't need them. If one of you has a learning disability – a roadblock – in math, we modify our academic expectations. We treat you for what you need. You will see kids here who don't have to do what you do; get rewarded for doing things you don't get rewarded for. It's not that they're getting favoritism – it's what they need at the time. And in most cases it would be great if you reach out to the kid who needs a little help to get to where you are.

Every person is wired differently. Some very successful adults, like kids, have ADD, bi-polar disorder, Asperger's...a different kind of wiring. And they became successful probably because the people around them knew that they needed to be treated in a certain way – a little bit different from the others.

But, that said, we are pretty consistent: We don't yell at you. We have great activities. We keep a really clean and neat place. We have pretty good food. We tell corny jokes. That's consistency. It's not treating you all the same."

Cues to Use (Coping Thoughts/One-Line Raps) The Power of Self-Talk

Encourage kids to create and practice coping thoughts - in the form of cues or one-line raps – to diminish or eradicate problem behaviors (i.e. bad habits). Cues are more successful when they rhyme, are rhythmic, humorous and repeated often. Practice makes perfect!

The brain is designed to change in response to patterned, repetitive stimulation.

Anger Control

NBD...easier than 1-2-3! NO BIG DEAL! Let it go, Joe (Just stay cool no need to blow)

Let it go...So (So I can be happy or earn things, etc.)

When you get mad...don't do bad (or don't get sad)...just talk or walk.

Talk, walk, or squawk! Stay in control, that's the goal. I can, I will, I gotta chill.

If you lose, don't get the blues. If you don't win, just grin!

Respectful

Don't talk rude, cause I'm the dude! Don't talk mean, keep it clean! Here's some advice, talk real nice



Use Bongos!

Self-Harm

If you hurt number one, it's never better when you're done.

Following Through/ Being Independent/Organization/ADD

Don't quit, take it bit by bit. Inch by inch, life's a cinch. Yard by yard, life is hard.

Take it little by little and play da fiddle! Write things down, Charlie Brown.

Organize and be wise. Prepare for tomorrow and avoid the sorrow!

Like a king on a thrown, I can do it (start) on my own.

Step after step, that's the prep. Take it inch by inch...it's a cinch! Sit and relax, learn to the max! Make a list, it will assist. Don't call out, share the air. Arms length away, today.

Don't move all over the place, sit and learn with a happy face!

Anxiety/Sadness

Don't be in a hurry to worry. Breathe in, breathe out...little by little the stress goes out at www.charliea.com

Count to ten and then do it again. Take a break for goodness sake.

Lose the stinkin' thinkin'. Rethink the situation add relaxation

I should, I must ... causes too much stress and fuss

If you're feeling blue, make some new choices to get you through

Encouragement/Affirmations

The harder I try, the higher I fly!

Learning is your (my) ticket to a good life.

I can make it if I choose...Only I can make me lose. If it is to be, it's up to me!

Cueing Exercise

reate a "rap (cue) or two" for some of the kids you work with:	
sue:	
ap:	
ssue:	
ap:	
ssue:	-
ap:	I
ssue:	. 1
ap:	

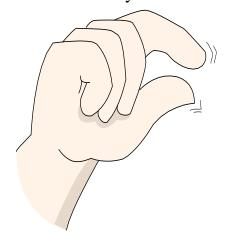
"The prefrontal cortex, the area of the brain primarily responsible for the development of the executive functions, has been shown to be adversely affected by trauma." P. 31

Fortunately the brain is an amazing organism and even when it is impaired it often has the ability through environmental interventions – such a s cueing - to be "rewired." Neurologists call this characteristic of the brain: *neuroplasticity*. When a child or youth repeats a cue (coping mantra) – over and over again with a set rhythm - dramatic behavioral gains can occur. The desired behavior, in essence, becomes imbedded in the individual's neural pathways.

Strategic Verbal Interventions

The Millimeter Acknowledgement

Strength-based practice does not assume that ownership of guilt is somehow automatically curative



"Do you think it's slightly possible that perhaps, maybe...."

"Could, maybe, 1% of this have something do with..."

Honoring Hellos and Goodbyes

"You can't say hello until you have first said goodbye!

Stages of grief: Shock & Denial, Anger, Sadness, Acceptance

Examples:

Goodbye to: Former teacher

Hello to: New one

Goodbye to: Parents marriage

Hello to: New family dynamics, the good that

can be remembered, and life ahead.

Tip: Replace cognitive distortion (stinkin' thinkin')

Example: Angry that staff member is leaving, but feeling lucky

that we got to work together for so long.



Strength-Based Practice: Principles

Seeing is Believing

= Unconditional support

If you visit the home of family that has a toddler or two what do you see everywhere? Toys. Did the children need to earn them? No. They were offered unconditionally. This act of unconditional love and kindness strengthens bonds, facilitates object constancy (my parents are always there for me), and enhances self-image ("I'm someone of value!")

VS.

Believing is Seeing

= Standard behavior management (If I do well, I am rewarded. If I don't, I am not)

Seeing is believing produces **Optimism** – which feeds possibility, and motivates coping and adaptive behavior, even in the face of difficult odds

Seeing is Believing

"Butch, you D'a man! We're excited that you're here!"



NOT: Believing is Seeing!

"We'll treat you nicely once you put that slingshot down, lose some weight, and get rid of that ridiculous hat!"

Seeing is believing examples:

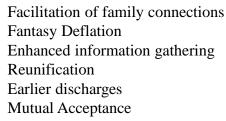
Have lunch with a troubling student; Do something fun with a group that is struggling; bring in a special snack; give the group extra recreation time even if they haven't earned it. "You don't always have to behave great for me to treat you great. I love working with you guys and I care about you –regardless of your behavior. Of course, I like good choices and fine acting – but I'm behind you either way."

Working with Families



Key Terms and Concepts

Goals of Family-Centered Work:





The Continuum of Parental Involvement*

1. Engagement

 Focus on the strengths and passions of each family member Understand & appreciate resistance (i.e. cautiousness)
 Take an active interest in who they are.
 Assist with socio-economic support.

2. Participation

- Invite parents into their children's schools & programs. Create parent centers for collaborative learning and support.

3. Empowerment

- Actively seek their advice when there are important issues/questions regarding their children
- 4. Discharge/Graduation
- 5. Aftercare > Supportive Services
 - Court personnel and parents form Interlocking Partnerships
 - Professionals view parents as: Collaborators
 - Family friendly work is: Cultural rather than Compartmental



Practicing the Desired Behavior

Stretch!

Repetitive Quizzing



Athletes always stretch their muscles before exercising or playing a game. For some students, a similar kind of preparation is necessary before engaging in an evocative activity.

Children and youth who appear inflexible and are prone to explosive outbursts often have trouble functioning in physical activities that can be rough and unpredictable, such as touch football and basketball.

Asking or requiring these students to "Stretch" prior to one of these activities, might prevent an injury or two!

Example:

2 Minute Stretch

Warm-up Form

- 1. Is football a very physical and unpredictable game? Yes or No
- 2. Is there a chance someone is going to hit, grab, pull, step-on, or trip me? **Yes or No**
- 3. If something rough happens to me, what do I think?
 - a. "This is typical, don't get mad." Yes or No
 - b. "I'm upset. Let it go! NBD (No big deal!) Yes or No
 - c. "If I make a bad choice and hit, I could hurt someone or get suspended." **Yes or No**
 - d. "If I make a bad choice, people (can list names) will be unhappy with me." **Yes or No**
 - e. "If I do well, they'll be proud." Yes or No
- 4. Am I warmed up and ready to play? Yes or No

Suggestion: Create *scripts* to help students prepare for and practice potentially difficult interpersonal interactions.

Example: "What can you say to yourself if you're feeling bored?

Anger Management Quiz

Topic:		
1, Anger is a good emotion?	YES	NO
People like Martin Luther King used their anger to positively change the world?	YES	NO
3. Anger needs to be expressed properly?	YES	NO
4. When my anger starts to grow, it's helpful to:		
Take some deep breaths or count?	YES	NO
Do a body check? And figure out what "zone" I'm in? Then, use my calming strategies	YES	NO
Say to myself: "Stop and think, don't be a dink, NBD, Let it go, or Think before I act, that's the fact.""	YES	NO
Take a step back and think – whom am I really mad at?	YES	NO
These are all popular calming strategies: Taking a walk, getting a drink of water, coloring/scribbling, Sudoku, Mad Libs, etc.	YES	NO
Think: "What do I want to do? BUTwhat do I need to do?"	YES	NO
Think about me being in a calm, beautiful place?	YES	NO
5. Sometimes we get too angry because of stinkin' thinkin'. We overreact to situations, thinking the very worse?	YES	NO
6. It's often helpful to replace negative with positive, more hopeful thoughts?	YES	NO
7. If I get angry and make a lousy choice, there will be serious consequenceswhich can make life miserable?	YES	NO
8. If I control my anger properly, like I've done many times in the past, we'll all feel pretty good.	YES	NO
9. I'm an awesome kid?	YES	NO
10. I'm going to make something of my life!	YES	NO

25

Externalizing & Naming Negative Behaviors

Giving life and a name to a problematic issue or "bad habit" (i.e. externalizing it) can help kids rid themselves of problematic tendencies/habits/compulsions.

Examples:

A youth who needs to do things perfectly:

"Get lost Mrs. Perfecto! Get out of here. Get off my back, you loser!"

A youth who is prone to behavior outbursts:

"Get out of here Mr. Fitz!"

A youth who talks rudely:

"Get lost Rudy! You're nothing!"

A child who argues incessantly:

"Go far Mr. R!" "You're through Mr. R Gue!"

A youth who skips school or is frequently tardy:

"Are you going to let I.B. Truant/Tardy get you into trouble next week?"

A youth who is often provocative:

"Why are you letting I.B. Provokin get you in trouble?"

Create your own:_			

Try externalizing and naming to reinforce desired behaviors:

Examples:

"Hey, you brought Mr. Flexible today. I like that. You're going with the flo, bro!"

"Oh, Mr. Cool is here. I like that. No over heatin' today!"

"Yes, Mrs. Ontime has entered the house!"

Helping Students With Anxiety Issues

- Children need an explanation for how anxiety is triggered and maintained, and importantly how *feeling* anxious is not a reflection of the actual degree of danger or likelihood of risk in a situation. Instead anxiety results from the brain misperceiving and exaggerating the risk in a situation and making them feel they need to avoid in order to survive. This is the key to being a *worry-wise kid*, not taking worry's version of the story as an accurate reflection of the situation.
- Teach kids to challenge their anxious thoughts and understanding of situations, rather than accepting anxious thoughts as the truth. Get them to replace their unrealistic and exaggerated thought(s) and avoid stinkin' thinkin'
- Their first reaction self-talk is typically about *the most awful thing* that could happen in a situation, commonly called the "what if's". Unrealistic expectations that often are shaped into problem self-talk such as: *I must do this* or *I should*...need to be replaced. Teach kids to "think twice" and identify *the most likely thing* that would happen in the situation, or the "what else's".
- The importance of Cognitive Restructuring. Guide students into generating and evaluating the accuracy of self-talk (their internal dialogue) or appraisal of a situation. Anxious children, like adults, have anxious thoughts about the expectation of threat or harm and the inability to cope, or fears of humiliation, embarrassment or rejection by others.
- Encourages kids to generate more realistic versions of situations and their ability to cope with them.
- With a *new mindset*, children gradually face their fearful situations, breaking the challenges down into small, manageable steps.
- Overtime, children are able to more quickly tap into non-anxious interpretations of situations, and understand that avoidance of feared situations, only makes matters worst, instead the only way to get past anxiety is to face it head on and approach situations until they become used to them.
- Because anxious thinking riles up the body, children should be taught breathing and relaxation techniques.
- Encourage kids to re-approach their feared situations with their new skills of smart, worry-wise thinking (self talk) and calm breathing.

"We tell kids to be quiet, calm yourself, be still. We tell them all of these things they need in the classroom, but we're not teaching them how to do it."

Jean-Gabrielle Larochette, Coronado Elementary School

Mindfulness

Mindfulness is the ability to exist in the present moment and practicing it often looks likes meditation."

Mindfulness is a particular way of paying attention. It is the mental faculty of purposely bringing awareness to one's experience. Mindfulness can be applied to sensory experience, thoughts, and emotions by using sustained attention and noticing our experiences without reacting.

Studies in mindfulness programs in schools have found that regular practice – even just a few minutes a day - improves self control and increases their classroom participation, respect for others, happiness, optimism, and self-acceptance levels. It can help reduce absenteeism and suspensions too. A mindfulness practice helps reduce activity in the amygdala, the brain's emotional center responsible for fear and stress.

The other thing we know mindfulness does with the brain is it increases the activity in the prefrontal cortex. This is where we make our decisions, how we plan, our abstract thinking."

Vivki Zakrzewski, UC Berkeley Greater Good Science Center

Exercises:

Assume comfortable position, close eyes Take three slow, deep breaths....

Then repeat:

Breath in Breath out Release the Stress

And let it out!

Answer these questions: Where are you now? Here

What time is it where Be in the Present!

you are? Now

Become a statue. Assume a fixed . position. You can blink and breathe.

Learn to be someone who doesn't react. Learn to block it out.

Think about a situation that's bothering you and let it go.

Helpful self-talk: Slow down. Stay in moment. Don't be in a hurry to worry!

Helping Kids to Self-Regulate

- Teach kids how to self-manage/self-regulate/calm down. Not all children know how to do this. Many lack self-regulation skills.
- Teaching kids to be aware of how their emotions escalate incrementally from calmness to
 frustration to anger allows them to realize they need to use a calming strategy before they become
 to irrational.
- Telling agitated kids to "relax" or "take a walk" won't help a child if they don't know how to calm down. In fact, it might get them worse.
- When kids appear dysregulated (wiggling in their chairs, exhibit frustrated facial expressions, etc.) it might work temporarily to offer a solution: "Sit up," "Lower your voice," or "Stop moving around so much." But the child doesn't necessarily learn how to self-regulate, and will require prompts every time he struggles.
- It will be more effective for the adult to whisper: "Do a body check." Each body check prompt is a crucial teaching moment where kids learn to identify their regulation state and employ selfmonitoring and coping skills to move toward independence.
- Zones of Regulation teaches kids to be aware of the zone they are in: Blue lo energy; Green good to go; Yellow warning zone requiring caution; Red out of control. Helping kids to identify the zone they are in is the beginning of learning how to pay attention to what is going on in the body (and mind) so they have a chance of doing something (use the skills they have been taught) to move themselves back to feeling better.
- When kids escalate, distraction is often critical to get them to stop ruminating about the existing problem(s)

Popular Calming Strategies:

- Go for a walk
- Get a drink of water
- Coloring or scribbling
- For older kids: Reading aloud, Sudoku, or Mad Libs
- For younger ones: Books such as Where's Waldo, listening to recorded books, being read to,
- Squeezing an object
- Breathing exercises, counting

Other Self-Management Options:

- 1. Think Rap! (NBD easier than 1, 2, 3! No Big Deal, Walk or talk, Don't be a fool stay cool, Stand tall make the right call, etc.)
- 2. Think about alternative options (choices) instead of acting inappropriately:

Walk away (ignore) Try and talk it out in a friendly manner Ask for help Give a reason for the person to stop

Think: Whom (or what) am I really mad at?

3. Think about the consequences of making a good vs. a bad choice:

If I hit him, I could be suspended.

If I walk away, I go to the Mall tonight and no hassles from home.

If I hit him, no electronics for a week.

- 4. Avoid stinkin' thinkin' (Life isn't what you see it's what you think!)
- 5. When getting angry try and replace negative thoughts (stinkin' thinkin') with more positive thoughts.
- 6. When getting upset, think: *Wants and Needs*. What do I want to do? What do I need to do?

Humor in the Classroom

Role of Humor

Forms a bridge between adult/child world (i.e. counters resistance)

De-mystifies individual persona/reduces power messages

Enhances relationship building

Tension reducer

Provides effective modeling

Improves self-esteem

Enhances identity formation (e.g. niche theory)

It's FUN!

It's reflective of the environment

Demonstrates caring

Rules:

Try! But give up quick

Do not view the use of humor as an extra; it should be an integral communication

technique.

Make no assumptions about who can or can't be humorous –

for everyone is capable!

Avoid sarcasm

Forms:

Self-Deprecating

Slapstick Joke Telling

Grandiose Praise **Humorous Games** Musical Expression

Poetry

Transitional Objects & Humor

Sustain "humorous" moments via:

Recordings The written word Photos



Humor needs to be taken seriously!

A study by Stanford reported that students learn 700% more in a classroom when humor is an active part of the teaching.

Creating Group & Individual Incentive Plans

Key Principles for using incentives:

- Reward Improvement.
- Create an incentive system that's easy to administer, and follow through!
- Make incentive systems time-limited unless they are part of an ongoing plan.
- If used for one or two kids, keep charts in a private place. Be discreet!
- Award incentives in a private manner.
- If other kids complain. "Why don't I get checks and rewards?" be honest with them, explain that every kid is unique and that some have special needs (i.e. use the differences talk). Ask for *their* help in getting the kid back on track.
- Slowly raise expectations for incentives but don't act too fast.
- In general, the more troubled a kid or group appears, the greater the frequency he/she /they should be rated and rewarded. As kids improve, frequencies should decrease.
- Be flexible! Incentive systems frequently need to be changed and modified. Kids often tire of the same rewards. A great deal of creativity and effort often needs to be put forth to successfully maintain systems.
- Make incentive charts and/or document forms colorful (but age-appropriate) and easy to read.

Suggested Rewards:

Educators must provide rewards based on available resources (i.e. "best possible"). Ideally, the best pay-off for a student is *individual time with an adult. Allowing the youth to invite a friend is even more motivational.* If circumstances and/or resources do not allow for kids to earn one-to-one time, than earning computer time or time doing something else that's enjoyable is preferred to paying-off with material items.

Other non-material rewards include:

Special activity trips, additional free or recreational time, additional time at a favored
activity, earning a special chore or activity, watching a video or having preferred music
played.

If material items need to be used as incentives, here are some options:


• Bus passes, iTune cards, pens and pencils, games, art supplies, puzzles, candy, gift certificates, money, food, cassettes, CDs, DVDs

The Medium of Exchange

Younger -and sometimes - older students are motivated by earning chips, tokens, "gold" coins, tickets, stickers, etc. which they can trade-in for the items or privileges listed above. These symbols of success are called the *medium of exchange (MOE)*. A very popular MOE occurs when you place the picture of a kid on a dollar bill and make photocopies (i.e. create "Billy" dollars).



The Billy Dollar





Staying on Track, Jack!

Name			

Dates						
Goal(s) for the week	:: M	Т	W	Th	F	Total
Think before I act, that's the fact!						
Be more respectful to the adults in my life (Here's some advice, talk real nice!)						
2 points = Excellent effort in 1 point = Okay effort in thi = Train off track		ea			Total	

Date				



M

T

W

TH

F

Joel's Good Choices Chart

Don't shut down, bring the train back to town. Earn some fame Stay in the game!	Here's a cool rhyme Do my work a little at a time! Inch by inch it's a cinch!
Don't quit, take it bit by bit	The harder I try, The higher I fly! Be the EAGLE!

Sticker = Good Effort!

Good Effort at Reading Buddies	Read 3 pages of Dr Seuss	Listened to Read- Aloud very well
Good Job With phonics		



9 bricks = Lunch with a friend and my teacher



Understanding, Normalizing, and **Learning from our Feelings**

Think: "What must have occurred in this child's life to get him or her to make me feel this way? Behavior is a message. No kid likes acting out. If I could put truth serum into any child who seriously misbehaves and ask: "Whom would you rather be? You, the kid who acts out a lot? Or that kid over there who has lots of friends, a great family and a bright future ahead or him/herself?" No kid would pick him/herself.

Inappropriate Actions: NO!

Typical Feelings and/or Traps

Hopeless

Overwhelmed

Add your own

9.

10.

11.

Influenced by:

1.	Angry	Personal baggage, limited resources,
2.	Frustrated	quality and quantity of supervision, training
3.	Out-of-Control	and temperament.
4.	Disgusted	
5.	Guilty	
6.	Sexual	
7.	Furious	
8.	Afraid	Eastings Was
Q	Honeless	Feelings: Yes

All feelings are okay. Learn from them. They're diagnostic.



"Check Your Baggage at the Door"



This is a reflective questionnaire about who you are and why you're here. No one will see this document but you. It is given to increase your self-awareness about past experiences and how they can influence present day decisions, practices, and attitudes.

Were you raised in a happy home?

Did you receive enough attention from both parents?

What kind of limit setting did your folks employ? (e.g. spanking, yelling, logical consequences, punishment, etc.)

Were your parents physically affectionate to you?

What kind of values were taught and modeled?

Were there a lot of rules and structure in your home?

Did your childhood experiences influence your decision to work with kids?

What baggage should you check at the door?

What should come through?

The Observing Ego

"I'm REALLY ticked...I could just it's okay. Stay cool...ALL feelings
are normal. Learn from this. I'm
suffering a bad self-esteem injury,
but in a little while it will heal.

Respond instead of React.
Use the Force, Betty!

…I mean, Luke.<u>"</u>

Lack of support leads to punitive actions.

Strategies to use in order to keep your cool:

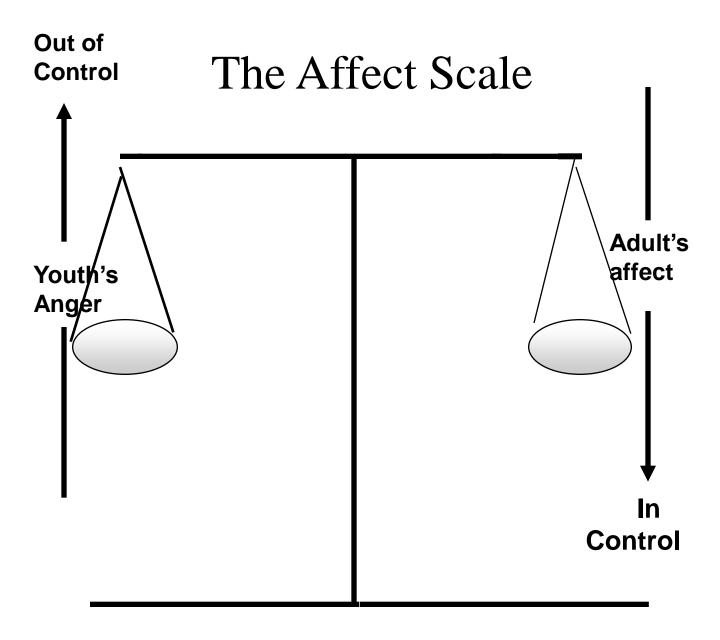
- Think about the principle of lack of support being related to punitive actions – and don't go there. Think: "I can do anything for 90 more minutes!"
- 2. Visualize yourself walking to your car at the end of a brutal shift with a BIG smile on your face thinking "I kept my cool all during the shift. I didn't "react" like some of others. I did good!"
- 3. Think about tomorrow: If I respond instead of react to the end of the shift, my relationships will grow stronger...and the job will get easier.
- 4. Think about a M.A.S.H. Unit: When I'm at my worst, I need to give it my best!
- **5. Use the Force, Luke!** Don't succumb to the Dark Side.

Respond =
The Golden Rule

Self esteem is fragile even when it's good!

Don't say or do anything to a youth or group that you wouldn't want said or done to you.

39



Key: Establish inverse relationship

As they get louder, you become more quiet

Safety is the only exception

Loss of The Affect Scale **Control** Feeling Zone **Feeling Zone** Youth's Adult's Anger affect In control

Inside the "feeling zone" there is room to model affect-laden content.

Said in a controlled, but somewhat expressive manner:

"John, I'm upset about the choice you just made."

"Mary, I'm angry about ..."

(Anger at the choice(s) – not student)

Key: If the kid escalates through the zone, the adult's affect should grow more muted.

Content vs. Message

All verbal communication consists of two components: the *content* and *message(s)*. The content is the actual information being relayed. The message refers to how it is perceived based on the manner it was conveyed. At-risk kids (trauma victims) are hypersensitive to the messages adults send.



"You won't be around next week?"

2 weeks later...

"You...won't be around next week."

Use "I" or "We" instead of "You" when making requests, and try and start requests with "Please" and finish with "Thank you."

"Could you please put that away, thanks."



Body Messages

"C'mon dude...let's get it done, and then we can boogey. NBD brother."

NBD = No Big Deal!

VS.

"You need to get it done now!"

Speak to your kids at eye level or below. Approach them in a calm manner at a 45 degree angle. Be careful about your pace posture, facial expression, hand movements and body position.

Splitting

Individuals whose developmental needs get skewed, primarily during the terrible two's period, tend to do a lot of *splitting*. In other words, they try to get the adults in their lives at odds with one another.

Splitting is a normal developmental occurrence that rears its head during the terrible twos, when a child is beginning to separate and individuate and doesn't want to be told what to do. When the emerging two year old hears "No" for the first time, it causes stress, prompting the child to split: "When mom's being good to me, that must be the good mom. When she's saying 'No,' that's the bad mom." If parents remain balanced (i.e. set reasonable limits but stay warm and loving) during the "splitting" (terrible two) period, the child emerges with a good sense of self and understands that mom (and dad) can be both good or bad, but is one cohesive person, and I am too.

Children and youth who tend to seriously split the important adults in their lives, often do so because it brings them back to the developmental stage they still need to master. If the adult caregivers refrain from splitting and stay balanced in their approach to such youth, treatment progresses.

Splitting is a stress reaction. When one feels stress, in the haste to relieve it, polarization occurs: Whatever is causing the stress is bad, and the individual is good (i.e. a split occurs)

The stress of working in an under-supported home or child care setting coupled with the developmental need for some at-risk children and youth to provoke disharmony among the staff members, often results in programs having a great deal of inter-personal and departmental splitting. Therefore, it is essential for professionals to avoid splitting at all costs:

Splitting stops a youth - and a school - from moving forward.

Student: My mother said you guys are too punitive.

Teacher: I like your mom. She cares a lot about you. I'll give her a call to make sure we're on

the same page.

Tip: Whenever you feel yourself being drawn into a "split" think:

"I'm not as good as I think and they're not as bad. Stress and a number of other factors is causing me to polarize (i.e. See things in black-and-white terms) Stop it. Find the middle ground. Communicate more. Don't be played like a puppet. Stay professional.

Every home, school or agency that guides at-risk kids and families in America should hang the following symbol throughout its setting:

No Spltting Zone

Core Strength-Based Verbal Interventions

Non-Judgmental Explorative Intervention

```
"What up?"
```

Supportive Interventions

"You seem really upset!" "This stinks!" "How can I help?"

Repeating or Paraphrasing w/qualifiers

Youth: "I hate this place."

Foster Parent: "So you're saying you're pretty upset with this place *right now*." (Use qualifiers: yet, at the moment, right now, etc.)

Feelings Exploration:

"How do you feel about that?" "I'd be pretty angry if that happened to me."

Sandwich Approach

"You're really good at letting people know how you feel. But using that kind of language – swearing – makes everyone feel uncomfortable and I think we need to stay around the house for a while. But I'm *really pleased* about how you're working this out with me.

Praise and Encouragement

"Way to go!" "That was fantastico!" "I like the steps you took to get this done" (praising the action versus the child. Tip: Be specific with praise). "Hey, you've done this before and you can do it now. Be the man!"

Humor

To a fifteen-year-old: "You're acting just like a teenager!"

Apologizing

"I'm sorry for raising my voice to you."

Reasoning Responses

"What if we let every kid...."

Connecting Statements

"It's not me against you. I'm on your side. I don't like having to keep you back."

Empowering Interventions

"What could you have done differently?" "What do you think we should do?"

[&]quot;What's going on?"

[&]quot;What's happening?"

Surface Clarifications

"Let me make sure I know why you're upset."

Explorative Response (psychological)

"You don't usually get this upset. Could something else be bothering you?"

Exploration of Control

"So what can you control?" "What steps can you take?"

Explorative Response (historical)

"Have you ever completed such a difficult assignment?"

"Have you ever got this angry and not hit someone?" "How have other kids got through this?"

Explorative (reflective)

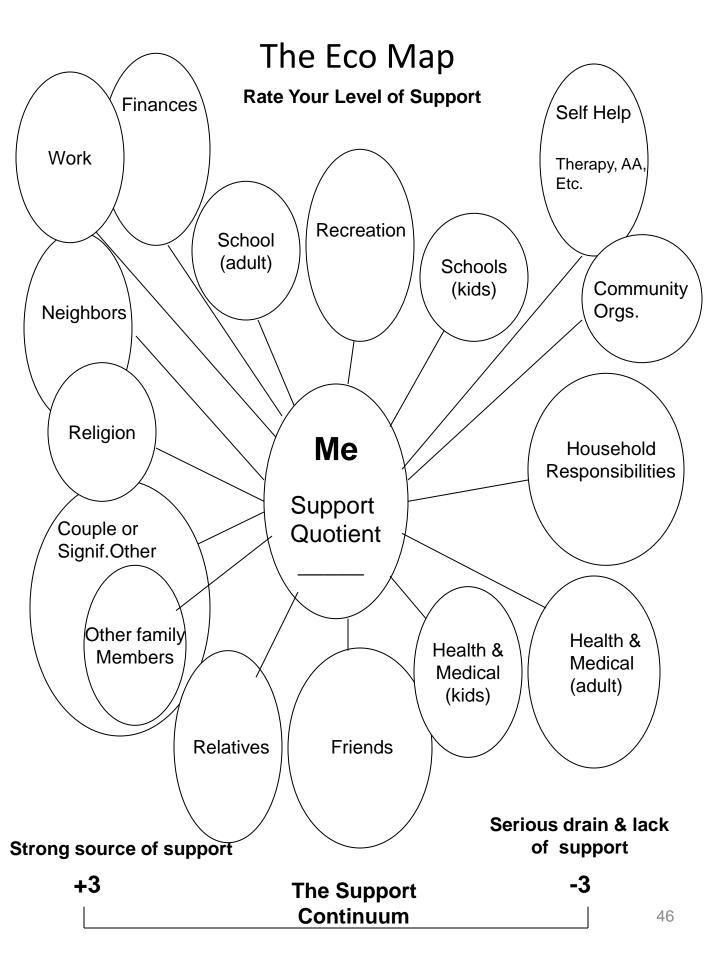
"Is that behavior working for you?"

Plan Making

"Can we make a plan to handle this situation better next time?"

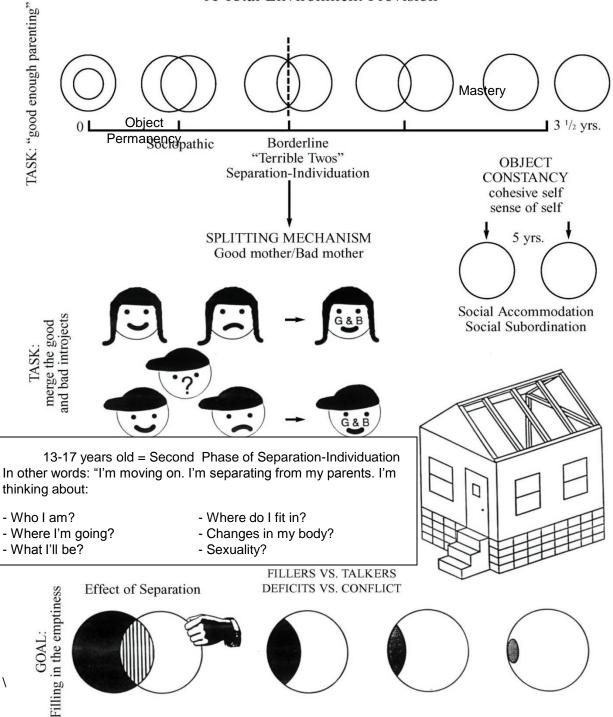
"What's our plan for the rest of the day?"

[&]quot;What exactly is getting you upset?"



THE HOLDING ENVIRONMENT

"A Total Environment Provision"



Pre-Talk Considerations

Number One Goal: Engage!

Listen, empathize, paraphrase, offer help, apologize, repeat, offer hope...HOOK 'EM in!

• Don't be defensive. Anticipate negative comments — don't take them personally...

"It's an injury and it will heal."

• Expect displacement (i.e. anger directed at you that is meant for someone else.)

• Assess your relationship and feelings toward the youth. Think PIE (i.e. everyone deserves an equal slice)

"The kid who is pushing you away the most, is probably the one who needs you the most" (The Gus Chronicles I, Appelstein)

• Practice the talk in your head. Longer discussions generally have a beginning, middle, and end phase.

Other considerations:

Behavior Management: Understanding, Prevention, and Principles

View misbehavior as a message: "Something is wrong. I need help." Try to respond instead of react to difficult behaviors. In other words, don't say or do anything to a youth or group that you wouldn't want said or done to yourself. Practice the Golden Rule

Use your observing ego (e.g. "It's an injury and it will heal. Respond instead of React")

Practice *pattern identification*. Note if a youth or group act out in a predictable manner (i.e. at the same time each day, over the same issues, etc.). Once a pattern is identified, investigate your (or the setting's) role in contributing to the problem(s). What can you change, modify or practice? What new skills does the youth or group need to practice? How can you make the environment more *user-friendly*? Next, seek out the youth's input and develop a plan.

Constantly *practice* and *reinforce* the desired behaviors.

Behavior experts suggest that youth should hear four positive comments for every one negative. Catch them doing it right. Positive reinforcement is far more effective than discipline in promoting positive behavioral changes.

Use *consequences* instead of punishment. A consequence is *related* to an inappropriate behavior, a punishment is not. Consequences reinforce the values of your setting/society. Consequences don't teach – adults do.

Give youth choices regarding the nature of their discipline (e.g. Let a youth decide where he wants to take a break, or a task that will make up for the poor choice he/she made)

In general, the sooner a consequence follows a misbehavior the more effective it will be. Try and avoid delayed consequences except for serious behaviors.

Remember the most important factor, other than safety, when issuing consequences, is the sanctity of the adult-youth relationship.

Issue consequences that have a *high probability* of being accepted. Be careful about using traditional motivational approaches with non-motivational youth (A,B,C Baskets).

Establish a limit setting progression. In other words, everyone should know exactly what happens if a youth refuses to accept a limit.

Use *best possible* interventions but advocate for resources to enhance the learning climate as it relates to the emotional well-being of all concerned.

Whenever possible, and for more serious behaviors, try and let the youth decide the appropriate consequence(s). Base decisions on *frequency* and *severity*.

Practice progressive discipline. Use *severity* and *frequency* to determine more serious consequences. Empower the youth or group to determine their consequences.

Limit Setting

Limit setting progresses in five clearly defined stages:

First: Supportive

Second: Logical Consequences
Third: Physical Intervention

Fourth: Processing Five: Reintegration

First Stage: <u>Supportive Interventions</u> include but are not limited to:

Verbal prompts, reminders, warnings (e.g. have youth recite the rule that might be compromised or broken. Better yet: Have the youth recite the rule and why the group established it.

Redirection, distraction, divide & conquering

Appropriate verbal dialogue (e.g. Compromise, negotiate, reframe, support and help, explore historically)

Hydraulically squeeze (i.e. Find a benign place for the youth (or group) to do the same behavior. Example: A teen who swears is allowed to swear one-on-one with an adult in a private location).

Humor (but not sarcasm).

Non-verbal interventions (e.g. Hand signals, lights out, circulating around the room, rhythmic clapping, standing on a table, lying on the floor, etc.)

"Love the object" If a youth is playing inappropriately with an object – take an interest in it. Follow-up later.

Use the power of a group

Channel (e.g. Have an energetic kid do something physical, have the entire group do some exercises, yoga, etc.)

Hold an impromptu meeting

Vicarious reinforcement (Praise another youth for the behavior you want the youth in question to display.)

Selectively ignore

Logical Consequences

Proximity Manipulation

Levels of supervision can be intensified when kids behave inappropriately:

When a kid begins to improve his behavior, he can earn the incentive of gaining more freedom, with respect to his/her proximity to adults.

Supervision levels can be created to address unsafe, problematic acting out, such as: *Insight, one-to-one, and close supervision*. These levels – which represent proximity manipulation – can be adjusted as a kid or group regain (earn) their trust.

Re-Doing

Kids who have trouble meeting expectations, such as walking quietly to lunch, not running in the hallways, talking inappropriately, etc., can be asked to **re-do** the specific task:

Option: "I think you said I'm a wonderful dude and a sharp dresser, but I'm not sure."

The Directed Chat

When a kid is not responding to supportive interventions, a worker—if conditions permit—can request a private chat, preferably in a different location. By changing location, it is often easier to approach the issue at hand with more calmness and emotional distance. Going to a neutral location often facilitates conflict resolution.

A worker, for instance, could ask a disruptive youth to join her in a hallway for a minute. Oftentimes, by giving a kid or group such attention, problematic behavior is ameliorated.

[&]quot;John, would you please sit up front for the remainder of the class?"

[&]quot;Carla, we're going to walk side-by-side to the gym."

[&]quot;Billy, you will need to be escorted throughout the campus until you've earned back some trust"

[&]quot;Okay John, I'd like you to go back to the door and try walking here again...s-l-o-w-l-y."

[&]quot;Could you please try and redo your chore? I don't think it's your best effort."

[&]quot;Could you please try and say that to me again? Thanks."

Removal of Attention

At times, the best way to deal with negative behavior is to walk away from it and/or switch-off.

Youth worker: "You're choosing to make me upset. I think I'm going to take a break from being with you now. I'm hoping that later we can work this out."

If a youth care worker is becoming angry with a youth or group, a fellow staff member should be empowered to step in and take over for the person. Some schools/programs employ a "tag-off" like in professional wrestling.

Natural Consequences

Natural consequences involve discipline that it is a *natural* byproduct of one's actions.

Examples:

"I think I am going to stop working with you now. I'm uncomfortable with your language. You could make better choices. I'll check back with you in a little while to see if you can talk with me in a more civil manner"

If a group is too loud and unruly an adult could just sit quietly and wait for them to calm down. The worker could look towards the clock (meaning they'll be losing free time) Other consequences could be applied if this intervention isn't successful.

A youth refuses to do his homework. The natural consequence: He fails the test.

A youth refuses to wear gloves. The natural consequence: Frozen fingers

Loss of Privileges

Restricting a privilege, such as using a computer or going out to recess is generally a *delayed consequence* and should only be used for more serious behaviors or when minor behaviors become problematically repetitive.

However, when students commit serious infractions to school rules...a restriction meted out based on the *severity of the action* and the frequency it has occurred is often the appropriate consequence.

Bettelheim: Taking activities away from a troubled child is like taking cough syrup from a person with a sore throat.

Problem Behavior: A youth is caught visiting inappropriate websites

Response: The youth loses computer privileges

Problem Behavior: Students are caught texting during class.

Response: They lose the right to use their cell phones in school for a determined period of

time – based on severity and frequency

Reparation (Restitution, Community Service, etc.)

If a child or youth acts out towards a human being or physical object, it invariably causes psychological and physical damage, respectively. It is, at times, helpful to have the student (or group) that has offended *repair* the damage (within herself, as well). Examples:

Problem Behavior: A youth is caught bullying others:

Reparation: Have the yourhapologize to the kids he/she has tormented and require her to

help others for a certain duration of time.

Problem Behavior: A youth vandalizes a neighbors property

Reparation: Require the youth to do work projects for the neighbor.

Problem Behavior: A youth destroys property.

Reparation: The youth processes the incident and then jointly plans a corrective

action, like helping with the maintenance team, volunteering somewhere,

etc.

Another way to frame this consequence is to view the act of repentance as "giving back."

Principal: "Bill, you took away some of the respect and harmony we feel here by making the bad decision to damage the property. I'd like for you to give something back by coming up with a project that will contribute to the well-being of the school.

You took something away...now give something back

Whenever possible let the youth or group decide the consequence

Breaks (Time-Out)

Kids often react negatively to the term *time-out*. As a result, it is best to use alternative terminology:

It's best to give kids choices where to take their breaks:

"Reggie, could you please take a break. Chill out in the back or take a short walk and return. Thanks."

The more empowering we are, the less issues students will have with power.

[&]quot;Could you please step outside the room and chill out?"

[&]quot;Jim, I'd like you to sit on the bench, calm down, and think about making some better choices."

[&]quot;Sara, would you please walk to Mrs. Brown's room for a short break, thanks."

[&]quot;Billy, could you please stay after class for a minute to discuss the choices you've been making."

Processing: Upon completion of a consequence, kids and staff members should generally process what occurred. They should be asked to:

- Give their view of what happened.
- Come up with better choices that could have been made from both parties.
- Recollect if they have been in similar situations and acted more appropriately? If yes, what skills did they use?
- Make a plan to correct/change issues that may have contributed to the difficulties

Adults should be open to admitting mistakes and taking some ownership for what transpired. Apologizing is a powerful tool.

Reintegration: Review steps for integrating back into class (i.e. review expectations, logistics, etc.)

Strength-Based Tools Checklist

Unflinching Positive Attitude									
Reframing									
Understand>Reframe>Squeeze									
Inspirational Metaphors: Poker,									
Melting Snowball, Roadblock, Train,									
Car ("We get better every Day.") Eagle									
Solution-Focused Questions:									
Explorative Historical, Repeating									
w/Qualifiers, When & Will, Scaling									
Questions, Identifying In-Between									
Change, Amplifying Change Using									
Speculation, Exception Questions,									
Changing Perspective Questions									
Provide Multiple Opportunities for									
Individual & Group Success & Trumpet									
Successes									
Create a "User-Friendly" Environment									
for Cognitively Inflexible Young									
People. Use the A,B,C, baskets									
Respect & Explore Cultural Diversity									
The Millimeter Acknowledgement									
The Millimeter Acknowledgement									
Honoring Hellos & Goodbyes									
Being Family Friendly									
Using Seeing is Believing vs. Believing									
is Seeing (Standard Behavior Man.)									
			 					56	

Used relationship-based limit setting. Consequences instead of punishment.								
Practiced self-management strategies with the kids (e.g. wants and needs)								
One-Line Raps								
Repetitive Quizzing (The Stretch)								
Externalizing & Naming Positive and Negative Behaviors								
Humor (But Not Sarcasm)								
Incentive Plans that Reward/Celebrate Improvement. Creative Use of the Medium of Exchange (e.g. Billy Dollar)								
The Observing Ego (Respond instead of React): "It's an injury and it will heal." Lack of Support Leads to Punitive Actions								
Affect Scale								
Content/Message ("Please & Thank you. I, We vs. "You".								
Non-Threatening Non-Verbal Interventions								
Core Verbal Techniques: Support & Help, Repeating and/or Paraphrasing, Feelings Exploration, Sandwich Approach, Praise & Encouragement, Humor, Apologizing, Reasoning, Explorative (Psychological, Historical, Reflective, Plan Making)								57